HIAG

First-half year results



Welcome

HIAG First half-year 2021 - 27 August 2021

Page 2

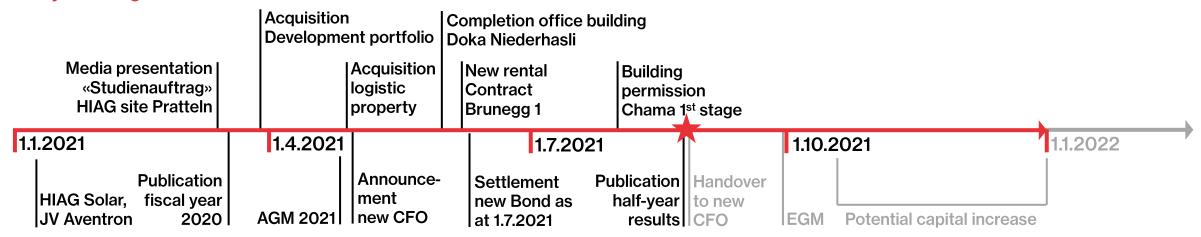
Agenda

- 1 Key facts and figures
- 2 First-half year results 2021
- 3 Acquisitions and divestments
- 4 Pipeline and major developments
- 5 Sustainability
- 6 Market evaluation and outlook
- 7 Q&A Company Calendar Appendix

1 Key facts and figures

HIAG has made a successful start to fiscal 2021

The year at a glance



- Best financial results since the IPO in May 2014
- Focus on real estate business and strengthened organization shows impact
- Successful contributions from all business areas
- Proposal for a capital increase expected in Q4 2021

HIAG First half-year 2021 - 27 August 2021

Page 5

Strong performance from all business areas

Financial results

- Net profit CHFm 41.9, EPS CHF 5.0
 - Net profit before valuation changes/deferred taxes CHFm 14.0
 - Positive valuations changes CHFm 32.2
- Portfolio value up to CHF 1.78 bn (+7.8% to YE 2020)

Portfolio Management

- Reduction portfolio vacancy rate to 10.8% (-2.4 pp to YE 2020)
- Annualized property income increased by 9.4%
- Collected property income increased by 4.0%
 - Slight expansion of WAULT to 8.1 years
- Marginal COVID-19 pandemic related implications of CHFm 0.2

Financing / Capital structure

- Increase of NAV by 3.1% to CHFm 785.0, CHF 93.51/share
- Slight reduction in equity ratio to 42.7% (YE 2020 45.0%)
- LTV increased to 51.0% (YE 2020 48.7%)
- Settlement new fixed-rate bond of FHFm 160 as at 1.7.2021
- EGM as of 29.9.2021 on decisision on capital increase and enlargement of BoD

Project Development

- Completion Doka office building in Niederhasli in cost and time
- All projects under construction in cost and time
- Project pipeline further expanded and strengthened forward

► Transaction Management

- Acquisition of 1 yielding property and 3 development sites
- Sale of land plot and single family house
- Further sales expected for H2 2021

Special projects

- HIAG Data: OPEX within expectations (CHFm 0.2)
- Ex-Rohner site Pratteln
 - Completed sale of production plants on ex-Rohner site with positive impact (CHFm 1.9)
 - Operational (CHFm 0.2) and demolition costs (CHFm 4.8) within expectations

2 First-half year results 2021

Financial overview

- Net income of CHFm 41.9
- Collected property income increased by 4.0% to CHFm 30.6
- Annualised property income increased by 9.4% to CHFm 65.7
- Significant and pleasing reduction of the vacancy rate to 10.8% (31.12.2020: 13.2%)
- Real estate portfolio further expanded to CHFb 1.78 (+8.7%)
- Revaluation gains of CHFm 32.2 mainly related to the occupancy rate increase, renewals of rental agreements, the progress in the development projects and acquisitions
- Sale of 2 properties with a net profit after taxes of CHFm 1.7
- Comfortable, weighted average lease term of 8.1 years
- The maturing bond on 1 July 2021 was refinanced end of May 2021 with a new fixed-rate bond (coupon of 0.75%, term of 7 years until 2028 and settlement date as at 1 July 2021)

Page 8

HIAG First half-year 2021 - 27 August 2021

Income statement H12021

in CHFm	H1 2021	H1 2020	Δ CHFm
Property income	30.6	29.5	+1.2
Revaluation of properties	32.2	17.7	+14.5
Other income	8.5	11.4	-2.9
Total operating income	71.4	58.5	+12.8
Total operating expenses	-18.4	-28.5	+10.1
EBITDA	52.9	30.0	+22.9
Amortisation	-0.2	-0.2	+0.0
Financial result	-5.6	-3.8	-1.8
EBT	47.1	26.0	+21.1
Taxes	-5.1	-3.9	-1.2
Net income	41.9	22.1	+19.9
Net income excl. revaluation of properties and related deferred taxes	14.0	8.3	+5.8
Company specific Adjusted EPRA earnings ¹	14.3	9.9	+4.4

¹ Adjusted for the cloud services & Jaeger et Bosshard contributions and depreciation on financial assets related to cloud services

Income statement H12021 by business areas

	Real Es	tate		Cloud Services			Other	
in CHFm ¹	H1 2021 H1 2020		2020 Δ CHFm		H1 2020	H1 2021	H1 2020	
Property income	30.6	29.5	+1.2	-	-	-	-	
Revaluation of properties	32.2	17.7	+14.5	-	-	-	-	
Income from sales of promotion projects	-	7.6	-7.6	-	-	-	-	
Profit from sales of properties	1.7	-	-1.7	-	-	-	-	
Other operating income	2.7	1.1	+1.5	0.0	0.1	4.2	2.6	
Total operating income	67.2	55.9	+11.3	0.0	0.1	4.2	2.6	
Direct expenses from the sale of promotion projects	-	-6.4	+6.4	-	-	-	-	
Total operating expenses	-11.0	-21.1	+10.1	-0.2	-2.7	-7.2	-4.6	
EBITDA	56.2	34.8	+21.4	-0.2	-2.7	-3.2	-2.2	
Amortisation	-0.2	-0.1	-0.0	-	-	-0.1	-0.1	
EBIT	56.0	+34.6	+21.4	-0.2	-2.7	-3.2	-2.2	
Financial result	-3.7	-3.8	+0.0	-0.0	-0.0	-1.9	0.0	
EBT	52.3	30.9	+21.4	-0.2	-2.7	-5.0	-2.2	
Taxes	-5.1	-3.9	-1.2	0.0	0.0	-0.0	-0.0	
Net income	47.1	27.0	+20.2	-0.2	-2.7	-5.0	-2.2	
Net income excl. revaluation of properties and related deferred taxes	19.3	13.2	+6.1					
¹ Corresponds to the segment reporting as at 30.06.2021								

HIAG

Update Rohner site in Pratteln

Positive EBITDA contribution of CHFm 1.7, which breaks down as follows:

Net operating site costs Pratteln

Negative EBITDA contribution of CHFm -0.2

Demolition and chemical clearing project

- Positive EBITDA contribution of CHFm 1.9
 - thereof income from the sale of the complete production plant including building amounting to CHFm 1.9
- Completion expected in Q4 2021
- Management assumes that the remaining provision of CHFm 6.8 will be sufficient for completion

HIAG First half-year 2021 - 27 August 2021

Page 11

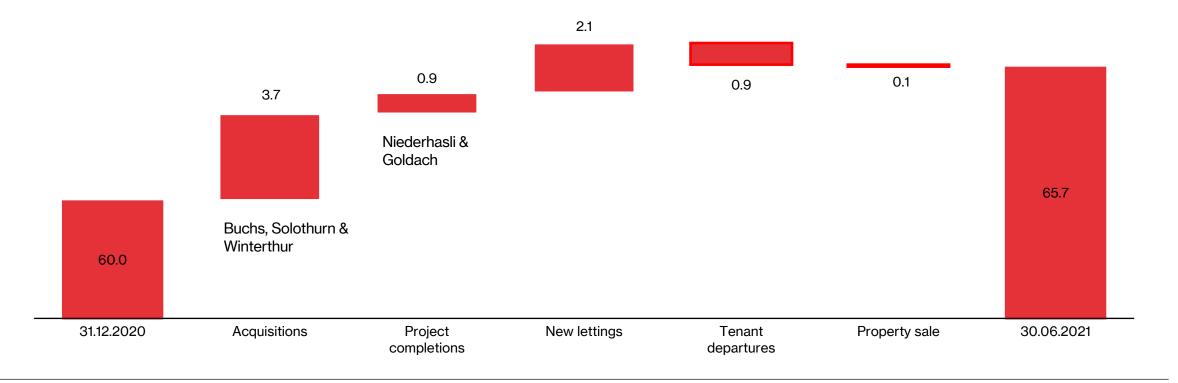
Update HIAG Data

- Negative operative net income contribution of CHFm -0.2 for H1
 2021
- One time depreciation of third party loan granted in 2021 of CHFm 1.9 due to repayment uncertainty
- Rental agreement in Wallisellen will be terminated as at 31 August 2021
- Expected negative net income contribution 2021 of CHFm -0.3
- No income from HIAG Data expected

HIAG

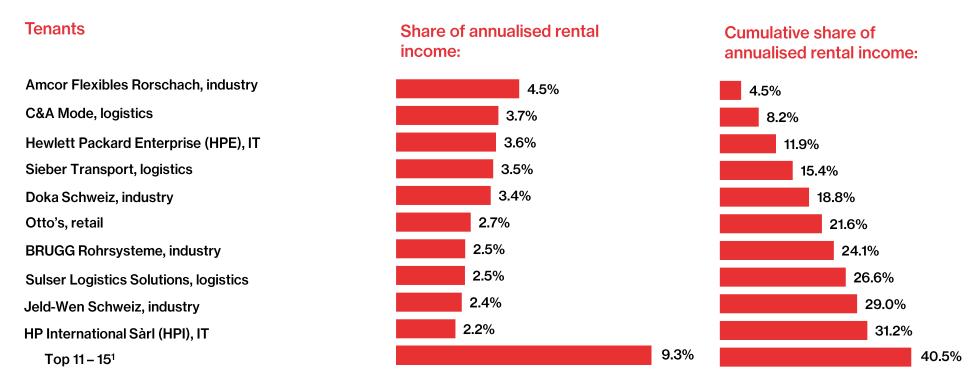
Increase of annualised property income (+9.4%)

in CHFm	30.06.2020	31.12.2020	30.06.2021	△ CHFm	Δ%
Potential annualised property income	69.7	69.1	73.7	+4.5	+6.6%
Annualised property income	58.9	60.0	65.7	+5.7	+9.4%
Collected property income	29.5		30.6	+1.2	+4.0%



Broadly based mix of the top 15 tenants with comfortable WAULT of 9.9 years

Top 15 tenants (Group) based on annualised property income as of 1 July 2021



¹ Lekklerland Schweiz, Media Markt, Stiftung FARO, Leuba HIAG, BR Bauhandel

Strong weighted average lease term of 8.1 years

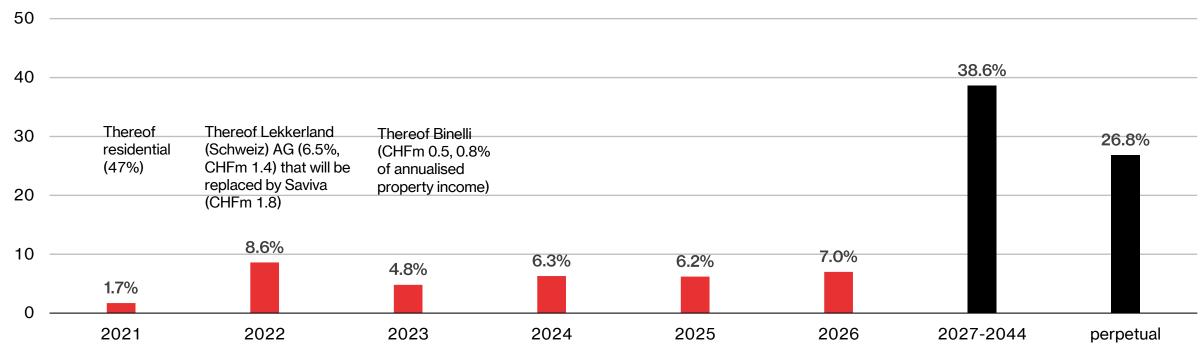


HIAG

Thereof Amcor, Sulser, C&A Mode, Jeld-Wen, Media Markt, Brugg Rohrsystem, HP

Thereof residential (33.4%)

Page 15



Expiry profile based on annualised property income as of 1.7.2021

Lower vacancy rate due successful lettings, project completions and acquisitions

in %	30.06.2021	31.12.2020	31.12.2019
Yielding properties	9.7%	13.0%	16.6%
Development properties	15.7%	13.7%	13.7%
Total portfolio	10.8%	13.2%	16.2%

in %, Like for Like	30.06.2021
Yielding properties	10.3%
Development properties	15.7%
Total portfolio	11.3%

- Project completion fully let in Niederhasli and Goldach
- New acquisitions with property mostly fully let in Winterthur, Solothurn and Buchs
- New lettings in Aesch, Biberist, Birsfelden, Dornach, Frauenfeld, Klingnau, Kleindöttigen, Niederhasli, Wetzikon and Windisch
- Tenant departures in Aigle and Brugg
- Higher vacancy rate of development properties linked to tenant departure in Aigle and to the completion of the project "Doka" in Niederhasli during H1 2021. The fully let property is disclosed under the yielding properties as at 30.06.2021.

Analysis of the vacancy rate

Site	Main use		Part of total vacancy	Vacancy H1 2021 in CHFm	Vacancy rate H1 2021	Vacancy FY 2019 in CHFm	Vacancy rate FY 2020
Dietikon	Retail	\Rightarrow	1.9%	1.4	29.9%	1.4	29.7%
Klingnau	Residential/Industrial	>	1.6%	1.2	29.3%	1.5	36.5%
Birsfelden	Office/Commercial	>	0.9%	0.7	22.0%	0.8	22.0%
Kleindöttingen	Industrial	>	0.8%	0.6	10.6%	0.8	13.9%
Aathal	Office/Retail	\Rightarrow	0.6%	0.4	14.1%	0.4	14.1%
Windisch	Residential/Office	>	0.2%	0.2	5.1%	0.3	8.4%
Total selection		>	6.1%	4.5		5.2	
Vacancy from initial rent		>	1.1%	0.8		1.2	
Other properties		>		0.5		0.7	
Total vacancy yielding portfolio		>	7.9%	5.8	9.7%	7.1	13.0%
Total vacancy development properties			2.9%	2.2		1.9	
Total vacancy portfolio		>		8.0	10.8%	9.1	13.2%

Revaluation of properties

in CHFm	H1 2021	H1 2020
Yielding portfolio	+26.2	+6.6
Development portfolio	+6.0	+11.1
Total portfolio	+32.2	+17.7

Main net changes in the yielding portfolio

- Buchs (CHFm +6.7, new in portfolio)
- Brunegg (CHFm +6.6, new rental agreement)
- Cham (CHFm +3.3, reduction of structural vacancy rate and operational costs due to the letting situation, adjustment of the discount rate to the current market conditions)
- Wädenswill (CHFm +2.0, extension of rental agreement, maintenance costs supported by the tenant)
- Wetzikon (CHFm +1.6, adjustment of the discount rate and rental potential to the current market conditions)
- Neuchâtel (CHFm +1.4, new rental agreement, full occupancy)
- Windisch (CHFm +1.2, reduction of vacancy rate and adjustment of the discount rate to the current market conditions)
- Aathal (CHFm +1.1, adjustment of the discount rate to the current market conditions)
- Kleindöttingen (CHFm +1.0, new letting agreements)
- Birsfelden (CHFm -0.9, increase of structural vacancy rate and reduction of rental potential)

Main net changes in the development portfolio

- Altstetten (CHFm +3.4, project update and project start gets closer)
- Winterthur (CHFm +2.4, new in portfolio)
- Cham (CHFm +1.9, project start gets closer and adjustment of the discount rate to the current market conditions)
- Solothurn (CHFm +1.8, new in portfolio)
- Vernier (CHFm -1.5, expiration of building permit)
- Niederhasli (CHFm -1.0, postponement of the centre development project start)

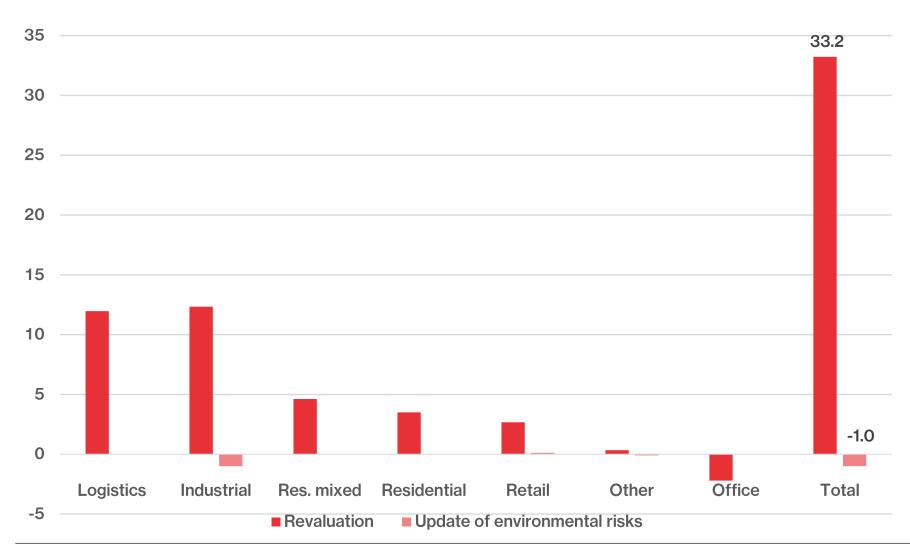
Environmental risks

 Increase of environmental risks provision of CHFm 1.0 due to new analysis related to development projects and project start gets closer

Slight reduction of discount rate

Weighted real discount rate 3.64% (31.12.2020: 3.73%)

Revaluation effects of properties by type of use



Key financial figures per share

in CHF (except for figures per share and ratios)	H1 2021	H1 2020
Earnings per share (EPS)	5.0	2.8
Earnings without revaluation and deferred taxes per share	1.7	1.0
EPRA Earnings per share	1.5	0.9
Company specific Adjusted EPS ¹	1.7	1.2
Time-weighted average number of shares	8,326,641	8,000,578
in CHF (except for figures per share and ratios)	30.06.2021	31.12.2020
Swiss GAAP FER NAV per share	93.5	90.7
Number of outstanding shares	8,395,646	8,390,058

¹ Adjusted for the cloud services & Jaeger et Bosshard contributions and depreciation on financial assets related to cloud services

Balance sheet H12021

in CHFm (except for figures per share and ratios)	30.06.2021	31.12.2020	∆ CHFm	Δ%
Yielding portfolio	1,163.5	1,025.8		
Development portfolio	586.4	582.7		
Promotion projects at cost	30.8	29.4		
GAV	1,780.7	1,637.8	+142.9	+8.7%
Cash	26.4	19.7		
Total Balance Sheet	1,840.3	1,691.4		
LTV Ratio	51.0%	48.7%		
Swiss GAAP FER NAV	785.0	761.1		
Swiss GAAP FER NAV per share ¹	93.5	90.7		
Equity ratio	42.7%	45.0%		
EPRA Net Tangible Assets (NTA)	864.3	837.6		
EPRA NTA per share ¹	103.8	103.5		

¹ Number of outstanding shares 8,395,646 as at 30 June 2021 and 8,390,058 as at 31 December 2020

Average cost of debt remains low

in CHFm	30.06.2021	31.12.2020	∆ CHFm	Δ%
Current liabilities to banks	93.1	35.0	+58.1	
Current leasing liabilities	1.4	4.2	-2.8	
Current bonds	100.0	100.0	-	
Non-current liabilities to banks	199.7	137.4	+62.3	
Non-current bonds	540.0	540.0	-	
Total financial liabilities	934.3	816.6	+117.7+	14.4%

- Bonds represent 68% of financing structure (78% as at 31.12.2020)
- The bond disclosed as current as of 30 June 2021 (CHFm 100) has been renewed with a CHF 160 million fixed-rate bond (coupon of 0.75%, term of 7 years until 2028 and a settlement date as at 1 July 2021)
- Current LTV ratio of 51.0% (48.7% as at 31 December 2020)
- The duration decreases from 2.0 years as at 31 December 2020 to 1.3 years as at 30 June 2021. With the bond renewal as at 1 July 2021 the duration increases to 2.4 years
- Average cost of debt of 0.9% (0.9% as at H1 2020), decrease in H2 2021 due to the new bond expected
- Leasing financing relates mainly to cloud services equipment
- Current liabilities to banks from which CHFm 56 have been repaid in July 2021 with the cash excess of the new bond
- Remaining unused bank limits of CHFm 33 as at 30 June 2021, CHFm 89 as at 31 July 2021 (CHFm 124 as at 31 December 2020)

3 Acquisitions and divestments

Portfolio acquisition (SLB and Asset Deal BR Bauhandel AG)

St. Gallerstrasse, Winterthur ZH

- Commercial property
- Actual income CHFm 0.2, fully let, 3.5y WAULT
- New potential rental area production/light industrial ~10'300 m², ERV CHFm 1.8, Capex CHFm 29

Technoramastr., Winterthur ZH

- Commercial property
- Actual income CHFm 0.5, fully let, 3.5y WAULT
- New potential rental area production/light industrial ~9'000 m², ERV CHFm 1.7, Capex CHFm 29, ~30% prelet, 15y lease

Muttenstrasse, Solothurn SO

- Commercial property
- Actual income CHFm 0.5, occupany rate 92%, Capex CHFm 1.6, ERV CHFm 0.7, 10y lease
- Additional potential rental area 16,500 m², ERV CHFm 4.2 (resid.), Capex CHFm 70

(Am Kägenrain, Reinach BL)

- Pre-emptive right within 6 months (09/2021)
- Commercial property
- Actual income CHFm 0.5,38% actual vacancy-rate,7.0y WAULT
- Ground lease CHFm 0.1











~5,800 m² land plot Industrial zone Actual usable area 3,800 m²



~10,000 m² land plot Industrial zone Actual usable area 6,200 m²



~29,500 m² land plot Industrial zone Actual usable area 13,000 m²



~6,500 m² land plot Industrial zone Lease hold Usable area 4,500 m²

Acquisition logistic property Buchs AG (Share deal K-Buchs S.à.r.l.)

Oberholzstrasse, Buchs AG

- Land plot ~39,000 m²
- Construction year 2007
- Industrial/logistic area «Wynenfeld»: Choco Frey, Migros logistic center Suhr, JOWA
- Distance to the motorway access T5 «Buchs» 1 km (2 Min.),
 A1 «Aarau Ost» 4.3 km, 5 Min.
- Actual income CHFm 2.45, fully let, single tenant C&A Mode AG, core & shell lease contract, 6.8y WAULT, 2 x 5y renewal options
- Third-party usable, various logistics concepts can be implemented





~39,000 m² land plot Industrial zone Actual usable area 21,000 m²

Past und actual divestments

2020 H2

- Land plot Stadler, St. Margrethen
 - Market value 30.6.2019 CHFm 29.12
 - Actual annual rent CHFm 0.8

2021 H1

- Land plot Autoshow, Aathal-Seegräben
 - Market value 31.12.2020 CHFm 2.11
 - Annual rent CHFm 0.08
- Single family house Weststrasse, Wetzikon
 - Market value 31.12.2020 CHFm 0.67
 - Vacant (not lettable without Capex)

2021 H2 (closed in August 2021)

- Residential and commercial building Zürichstrasse 34, Aathal-Seegräben
 - Market value 30.6.2021 CHFm 0.2
 - Annual rent CHFm 0.01
- Multi family houses Herrenweg/Derendingerstrasse, Biberist
 - Market value 30.6.2021 CHFm 7.82
 - Annual rent CHFm 0.46

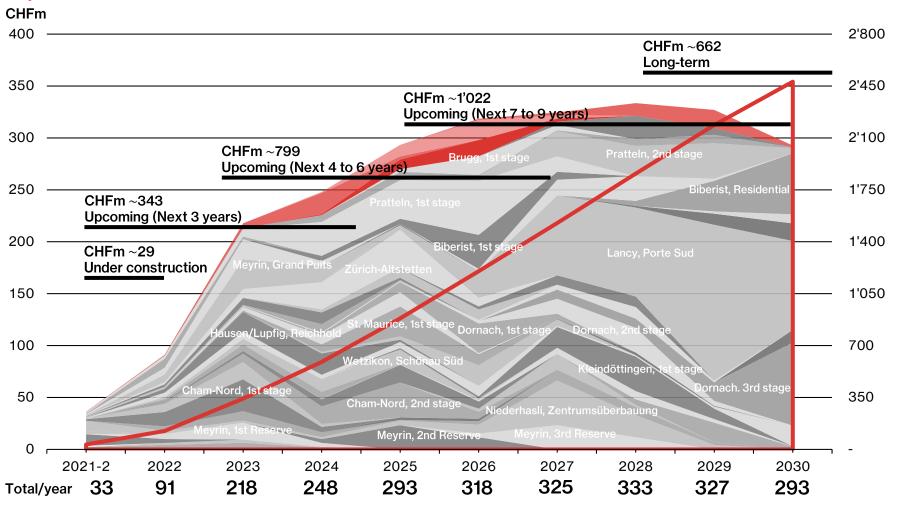
2021 H2 ff.

Further expected sales by the end of 2022 CHFm 70-90

4 Pipeline and major developments

Project pipeline enlarged

Expected investment volume



- Total ~60 development projects, ~756'000 m² usable area, ~3'270 residential units and expected investment volume of CHFb ~2,86
- Next 10 years, total ~609'000 m² usable area, expected investment volume CHFb ~2,48 (red line, right scale)
- Invested in project developments in H1 2021 CHFm ~26
- Net increase of investment volume by CHFm ~105 compared to forecast YE 2020 due new acquisitions from BR Bauhandel
- Additional expected investment volume acquisitions from BR Bauhandel
- Expected investment volume per project in CHFm
- Expected investment volume total project pipeline in CHFm (right scale)

Completed projects / projects under construction

Corporate building Doka Schweiz Niederhasli ZH

- Commercial property
- New building
- Total investment CHFm 12.0
- Constr. started 03/2020
- Completion 04/2021
- Rental value CHFm 0.65
- Fully let, 19y lease





Plot in within site Industrial zone Usable area 2,750 m²

Corporate building LEM Hive Campus, Meyrin GE

- Commercial property
- New building
- Total investment CHFm 33.2
- Constr. started 03/2020
- Exp. completion 01/2022
- Rental value CHFm 2.3
- Fully let, 15y lease

XXXLutz Furniture store Dietikon ZH

- Commercial property
- New building
- Total investment CHFm 24.8
- Constr. started 10/2020
- Exp. completion 06/2022
- Rental value CHFm 3.2
- Fully let, 15y lease







5,900 m² land plot Zone DIA Lease hold Usable area 7,350 m²



10,600 m² land plot Industrial zone Usable area 16.600 m²

Chama Zug, 1st stage

In planning, before construction

- 12,800 m² usable area with rental apartments (83 units), condominiums (52 units) and 3,900 m² office/serviced apartments, 220 parking units
- High product variety for all classes of residents
- Building permission for 1st stage in 07/2021
- Expected construction start 01/2022, expected end 12/2023
- 2nd stage in evaluation process of construction companies
- Landingpage: https://www.hiag.com/de/areale/chama
- 1st stage approximatively 55% of possible building volume
- Additional potential in 2nd stage for 12,800 m² usable area (~150 residential units) with expected investment volume CHFm ~70
- Planning for 2nd stage ongoing and revision development plan, expected permission Q1 2022





27,600 m² land plot Mixed use zone Expected investment volume 1st stage CHFm ~91





Papieri Biberist, Solothurn

In planning, in demolition, interim use

Project 'interim use', 2nd phase (red area in photo)

- Site opening for additional interim use for next ~10 years and transformation for long-term usage
- Already rental income CHFm 3.1 from 20% of buildings
- Expected investment CHFm 2.0, ERV CHFm 0.6

Project 'Freiraum Mitte', 1st stage redevelopment (red area in plan)

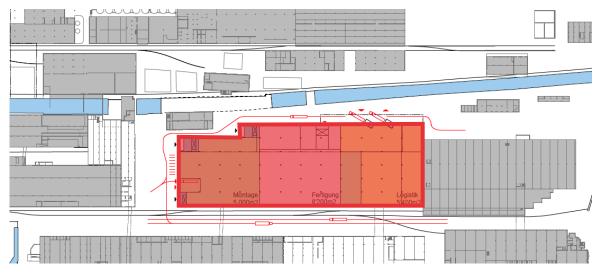
- Usable area 12,600 m² for production, office
- Start decontamination/demolition 10/2021, expected building permission new building 04/2022, construction start 09/2022, expected completion 10/2023
- Commercialization/settlement new companies with good response
- Expected investment CHFm 31.6, ERV CHFm 2.0





272'000 m² land plot Industrial zone, future mixed use zone 139'600 m² usable area Expected investment volume CHFm ~266





Technoramastrasse Winterthur, Zurich

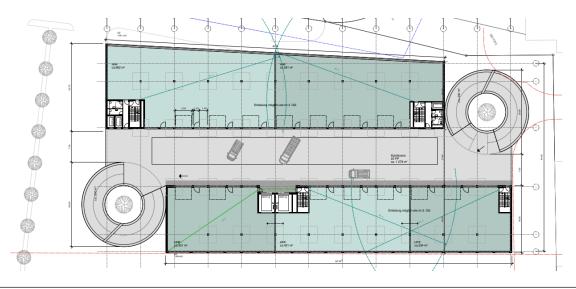
In planning

- Acquisition in 03/2021 in Sale-and-Leaseback and Asset Deal with BR Bauhandel
- Usable area 9,000 m² (+1'800 m² extension), 90 parking units
- Concept drivable commercial building with stacked commercial space: ground floor for production, logistics, retail; upper floors accessible with cars/good transportes for production, workshops, office
- Building application 11/2021, expected building permission building 10/2022, construction start 04/2023, expected completion 09/2024
- Pre-let 30% with BR Bauhandel, 15 y lease
- Expected investment CHFm 29.2, ERV CHFm 1.7



10,500 m² land plot Industrial zone Expected investment volume CHFm ~29





4 Sustainability

Sustainable business activity

Reporting

- Sustainability report 2021 according to GRI standard (Core) (Global Reporting Initiative) including Real Estate Supplement in preparation
- Continuously expansion of sustainability reporting including more quantitative information and increase of transparency and comparability



 Further pursuit of the sustainability goals of the UN's Sustainable Development Goals

Environment Social Governance (ESG)

- Already a good foundation on ESG/sustainability issues
- Aim for an above-average ESG rating/ranking compared to the industry in the medium according to GRESB







CO₂ reduction

 Consistent use of technological possibilities for the realization/renovation of energyefficient buildings and reduction of CO₂ emissions in the real estate portfolio

Renewable energy production

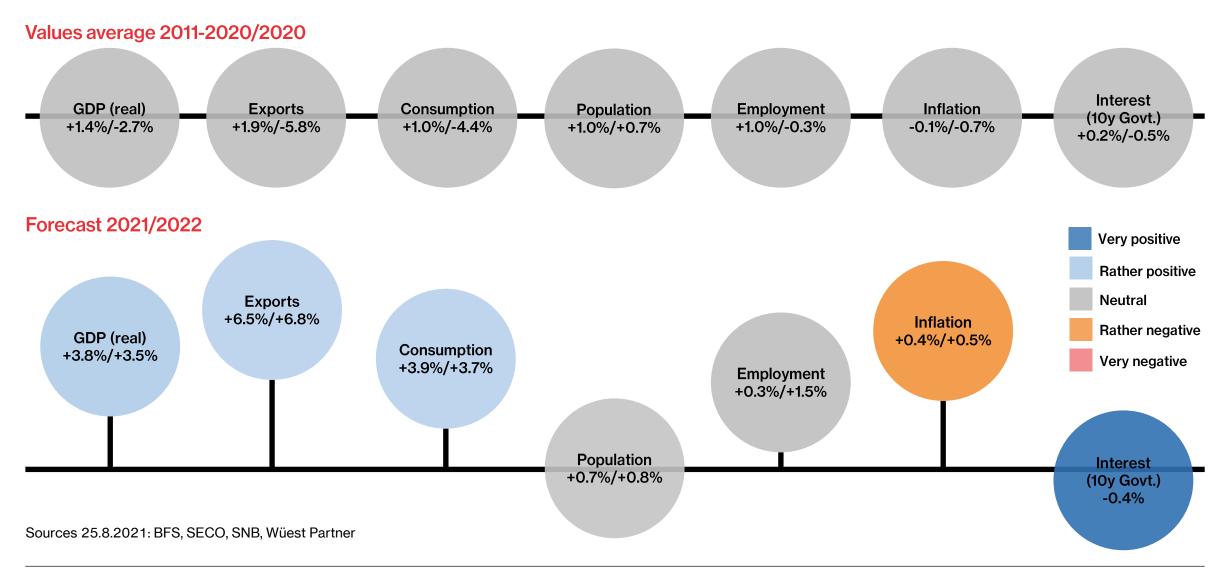
- Further expansion of photovoltaic power plants on new and existing roofs with the joint venture HIAG Solar
- Installed solar power of 1 MWp until YE 2021 in Goldach, Niederhasli, Brunegg, Dietikon
- Capex CHFm ~1.0 (100% share)
- Expected return in the mid single-digit percentage range
- Further plants with capacity of approx. 2 MWp in planning for implementation in 2022

Organisation

 New staff member Andreas Kalberer for sustainability/ESG on corporate level started in August

5 Market evaluation and outlook

Strong recovery of the economic environment



Real estate market has done comparatively well

General



- Real estate market extremely resilient
- Economic recovery better than expected
- Interest rates still low, but fear of inflation

Funds y yAG's

Indirect real estate investments

- Continous performance of real estate funds
- Good recovers of real estate AG's
- Trust returned for companies with a large share of commercial space

Rental housing



- New construction production picking up again
- Increased market liquidity expected
- Increasing demand of residential surface due demographic trend
- Decrease in average asking prices in 2021 by 2.4%
- High investment demand, NIY lower once again

Home ownership

Actual estimation



- Big boost in demand due Covid-19
- Ongoing increase in prices for condominiums by +4.4% in 2021
- Higher demand for single family houses but limited supply

Estimation as at 03/2021

Office



- Situation regarding future share of working from still unclear
- Intact surface absorption in CBD major cities
- Rental prices with first signs of braking (-0.5% in 2020)
- Further price concessions are expected
- NIY lower once again on A-locations

Retail



- Again slight increase in space supply
- Despite growing consumption, declining floor space turnover in stationary non-food trade
- Market environment for stationary trade remains challenging, rents will come under further pressure

Industry/Light industrial



- Further recovery in industrial sector, Industry-PMI increased to 71.1 (03/2021: 61.3)
- Lack of materials and rising prices are the concerns
- Reduction in supply rate and slightly rent increase

Logistic



- High investment interest, not very liquid market
- Rents increasing, decreasing NIY

Extraordinary General Meeting

Capital increase planned

- Expected for Q4 2021
- Subscription offer for existing shareholders
- Further information will be communicated with the EGM invitation
- Use of proceeds of planned capital increase for project financing, reduction of debt financing and realize opportunistic property acquisitions

Election to the BoD

- Nominated Mrs Anja Meyer (CH, *1967)
- Swiss real estate expert with focus on sales/letting, consulting, development
- Owner and Board Delegate of smeyers Holding AG (www.smeyer.ch)

Outlook

General

Assuming stable development of the Swiss real estate market

- Expectation for a successful fiscal 2021
- Stable earning situation due to
 - the business model
 - focus on logistics, industrial and commercial properties
 - broadly diversified tenant structure
 - comfortable WAULT
- Excellent project pipeline with potential for long-term aboveaverage profitable growth

Portfolio-Management

- Expected increase in rental income due to lagging effects from new leases, acquired properties in the first half-year, already concluded rental agreements
- Ongoing active marketing activities in particular in
 - Dietikon (Retail)
 - Aathal (Office/Retail)
 - Klingnau (Residential)
- Expected slightly reduction in vacancy

Development

 Potential for positive revaluation effects at various sites due to significant progress in projects

Transaction-Management

- Further divestments of non-strategic properties
- Ongoing checks of opportunistic acquisitions

Corporate

- Start of new CFO Rico Müller as at 1 September 2021
- EGM on 29 September 2021

Sustainability

Sustainability report according GRI for fiscal 2021

Financials 2021 (Status end of August 2021)

- Annualised property income YE 2021 vs. YE 2020 +9%
- Collected property income H2 2021 vs. H1 2021 +3%
- No longer essential operating cost HIAG Data H2 2021 (CHFm 0.1)
- Operating cost ex-Rohner H2 2021 CHFm 0.6
- Remaining Capex ex-Rohner site H2 2021 / H1 2022 CHFm 4.8 (cash flow effective)
- Expected investment project pipeline H2 2021 CHFm ~33

6 Q&A

Disclaimer

The financial data as well as the other information presented herein constitute selected information.

The information in this presentation does not constitute an offer or invitation and may not be construed as a recommendation by us to purchase, hold or sell shares of HIAG Immobilien Holding AG. This information or any copy thereof may not be sent or taken to or distributed in any jurisdiction in which such transmission or distribution is unlawful. This document may contain certain "forward looking" statements. By their nature, forward looking statements involve risk and uncertainty because they relate to future events and circumstances. Actual outcomes and results may differ materially from any outcomes or results expressed or implied by such forward looking statements

Company Calendar

15 September 2021 Investora

23 September 2021 EPRA Conference

3 November 2021 Swiss Equity & Real Estate

Conference ZKB

14 March 2022 Publication annual report 2021

28 April 2022 2021 General Meeting

investor.relations@hiag.com www.hiag.com

Appendix

Financial overview projects finished/under construction

		2021	2022	Effective area to be developed in m ²	Total (expected) investment volume in CHFm	Expected remaining investment in CHFm		Pre-let Ratio	Lease Duration in years	Completion/Expected Completion
						2021-2022				
Finished projects 2021 YH1										
Niederhasli, Office Building Doka Schweiz	Office, New Building			2'750	12.0	1.9	0.65	100%	19.0	04/21
Total				2'750	12.0	1.9	0.65	100%	19.0	
Projects under construction										
Meyrin, Hive, Headquarter Office LEM	Office, New Building			7'350	33.2	15.0	2.27	100%	15.0	01/22, rent-free period until 03/23
Dietikon, XXXLutz	Retail, New Building			16'600	24.8	12.4	3.17	100%	15.0	06/22
Total				23'950	58.0	27.4	5.44	100%	15.0	

Financial overview mid-term developments

		2021	2022	2023	2024	2025	Effective area to be developed in m ²	expected	remaining investment in CHFm		Pre-let Ratio Comm ercial	Durati on	Project status
									2021-2 ff.				Funds hullding gaves 40/04 average construction 00/00 average
Wetzikon, Floos	Commercial, Conversion			→			6'800	12.7	11.7	1.0	0%	-	Expec. building perm. 12/21, expec. constr. start 03/22, expec. completion 03/2023, Commercialization
Cham, Cham Nord, 1st stage Yielding	Resid./commercial, New Building						11'200	57.7	51.2	3.4	0%	-	Expec. constr. start 01/22, expec. completion 12/2023
Cham, Cham Nord, 1st stage Promo.	Condominium, New Building						5'500	33.2	27.8	72.0 1)	-	-	Expec. constr. start 01/22, expec. completion 12/2023
Biberist, Papieri, 1st stage	Industrial, New Building						12'600	31.6	31.6	2.0	0%	-	Expec. building applic. 04/22, expec. constr. start 09/22, expec. completion 12/2023, Commercialization ongoing
Windisch, Zentrum West	Resid./commercial, New Building				→		1'500	10.1	9.4	0.4	0%	-	Expec. building perm. 06/22, expec. constr. start 12/22, expec. completion 02/2024
Aathal, Coop B&H + Resid. 1st stage	Retail/residential, New Building				→		6'300	18.8	18.0	1.4	0%	-	Expec. perm. GP 10/21, Commercialization ex-Coop B&H
Hausen/Lupfig, 1st stage	Industrial, logistic						21'200	45.8	45.5	3.4	0%	_	Expec. perm. GP 05/2022, Commercialization
Frauenfeld, Walzmühle, 3 rd stage	Residential, Conversion						4'400	17.9	12.8	1.0	-	-	Project optimization, design plan, rev. building applic. 12/2021
Frauenfeld, Walzmühle, Parking-Site	Parking/commercial, New Building						550	5.5	5.5	0.4	-	-	Design plan, expec. building application 04/22
New: Winterthur, Technoramastrasse	Industrial/logistic, New Building						9'000	29.2	29.1	1.7	30%	15	Design plan, expec. building application 11/21
Bussigny, 1 st stage	Logistic, industrial, New Building				→		8'700	22.5	22.4	1.5	0%	-	Feasibility study, Commercialization
Meyrin, Grand Puits	Commercial, Conversion						15'600	52.3	51.8	3.9	0%	_	Feasibility study, Commercialization, expec. building applic. 03/22
Ermatingen, Hauptstrasse 181/185	Old age & care centre, New Building						6'500	34.1	34.0	1.5	0%	-	Feasibility study, Operator evaluation/contract negotiations 09/21
Wetzikon, Schönau Nord	Condominium, New Building						2'400	16.2	15.9	22.41)			Expec. perm. GP 03/22, expec. building application 12/22
Wetzikon, Schönau Süd 1st stage	Residential, New Building						7'500	38.0	35.3	2.2			Expec. perm. GP 03/22, expec. building application 12/22
Zürich, Freihofstrasse	Resid., commercial, New Building						13'100	81.7	81.4	4.8	84%		Feasibility study, expec. building application 04/22
Neuchâtel, 2 nd stage	Residential, New Building						5'400	28.2	28.0	1.5			Design plan, expec. perm. GP 12/22
Total							137'350	535.5	511.4	30.1	-	-	

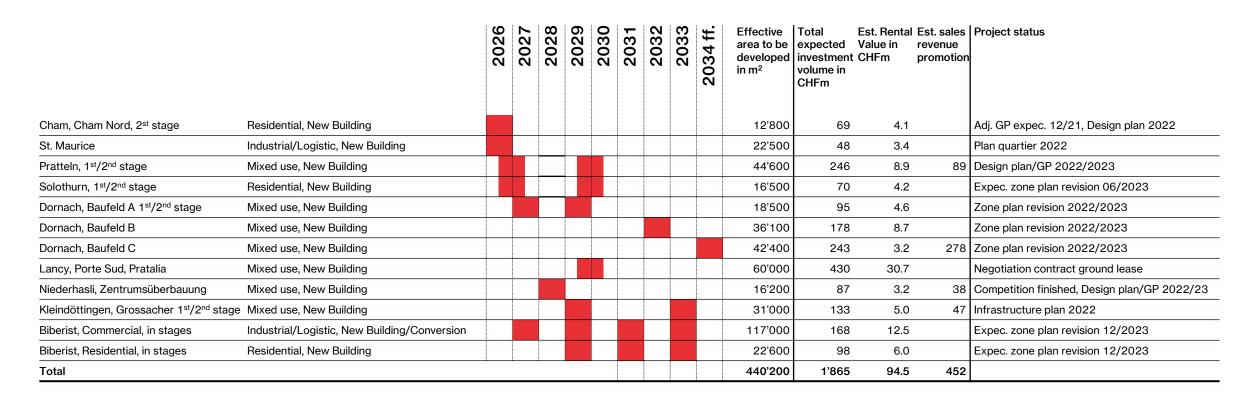
[→] Shifted projects due ongoing optimization process (Wetzikon, Floos, Windisch, Zentrum West) or new/not yet settled tenant acquisitions (Aathal, ex-Coop B&H; Bussigny, 1st stage)

Page 45

HIAG First half-year 2021 - 27 August 2021

¹ Expected sales revenue from promotion projects CHFm 94.4

Financial overview larger long-term developments



Strategy and Business Model

Real estate with a total land area of 2.7 million m² in German-speaking and western Switzerland

45 sites with an average surface area with an average surface area of 41,000 m²

Development reserves with about 756,000 m² of usable area without additional acquisitions

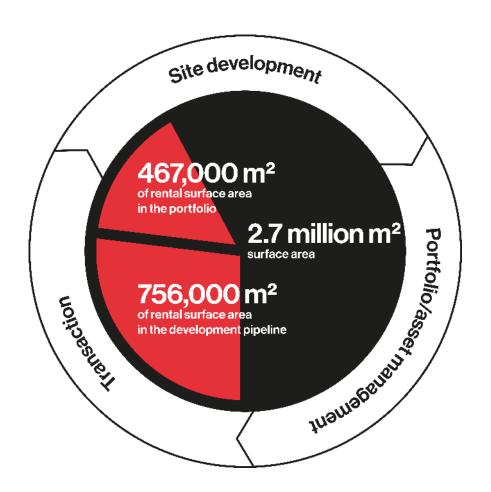
Proven real estate know-how

Successful track record in the conduct of complex transactions

Excellent reputation as a reliable business partner

Family company with over 140 years history

Company culture based on its industrial origins and the power of listed company from a single source



Geographically diverse real estate portfolio with a focus on commercial, office and logistics buildings as well as selected residential portfolio

Above average returns

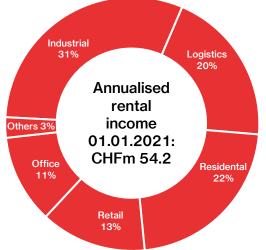
Generations' worth of sustainable value creation

Attractive project pipeline

Yielding portfolio – Overview

- HIAG's yielding portfolio includes the properties for which currently no development is planned and which are intended to generate a stable and predictable income.
- HIAG's yielding portfolio includes 71 properties located on 31 sites accounting for 65% of total GAV (CHFm 1,163.5)

 The annualised rental income of the yielding portfolio amounted to CHFm 54.2 as of 1 July 2021



(in CHFm)	Dietikon	Meyrin	Kleindöttingen	Goldach	Windisch
Market Value	141.4	110.6	96.5	69.0	68.1
			42% of total yieldin	g portfolio	
Real discount rate	4.0%	3.4%	4.0%	3.5%	3.2%
Lettable area in m ²	26,243	17,396	66,964	47,594	16,844
Annualised property income in CHFm	3.3	4.2	5.2	3.0	3.1
Occupancy rate	70.1%	83.8%	89.4%	100.0%	94.9%

Top 5 yielding sites

Portfolio key figures

in CHFm (except numbers and ratios)	H1 2021	FY 2020
Real estate portfolio	1,781	1,638
Yielding portfolio	1,164	1,026
Developpement portfolio	617	612
Annualised property income	65.7	60.0
Number of properties	118	116
Number of development properties	44	45
Number of projects	61	58
Vacancy rate	10.8%	13.2%
Weighted Average Unexpired Lease Term (WAULT) in years	8.1	7.9

First half-year 2021 - 27 August 2021

Page 49

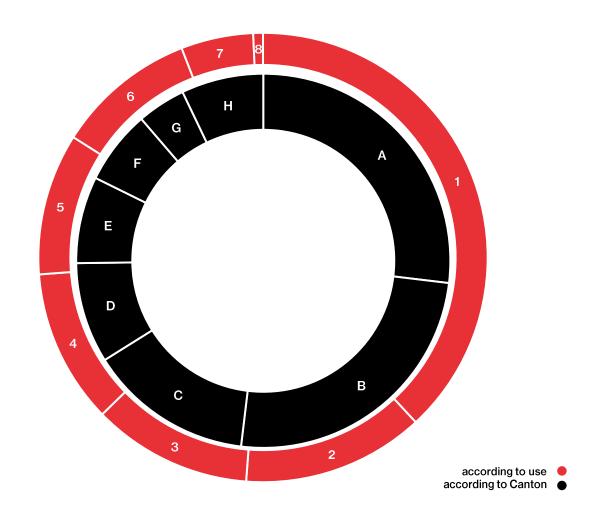
Portfolio split by type of use and region

Market value of real estate properties by type of use as at 01.07.2021

1 Industry, commercial	38.1%
2 Building land	13.1%
3 Residential	11.5%
4 Distribution, logistics	11.1%
5 Retail	10.2%
6 Office	10.1%
7 Residential and commercial	5.2%
8 Miscellaneous	0.7%

Market value of real estate properties by canton as at 01.07.2021

A Zurich	26.9%
B Aargau	25.0%
C Geneva	14.2%
D Zug	8.7%
E Solothurn	7.5%
F Baselland	6.4%
G St. Gallen	4.2%
H Miscellaneous	7.1%



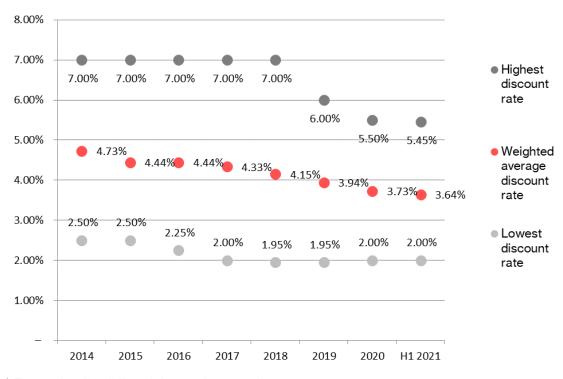
Cash flow

Swiss GAAP FER

in CHFm	H1 2021	H1 2020
Cash flow from operating activities	+14.2	+9.0
Cash flow from investments	-80.2	-36.0
Cash flow from financing	+72.7	+24.5

Discount rate H12021

in %	H1 2021	FY 2020
Weighted average real discount rate yielding portfolio ¹	3.62%	3.87%
Weighted average real discount rate development portfolio ¹	3.71%	3.77%
Weighted average real discount rate total portfolio ¹	3.64%	3.73%



¹ Except land, building rights and power plant

HIAG

EPRA key financial figures

HIAG

in CHF except ratios	H1 2021	H1 2020
EPRA earnings per share	1.49	0.89
Company specific Adjusted EPS	1.72	1.24
in CHF except ratios	H1 2021	FY 2020
EPRA NRV per share	106.2	105.9
EPRA NTA per share	103.8	103.5
EPRA NDV per share	94.6	94.9
Weighted average number of outstanding shares	8,326,641	8,091,020
	H1 2021	FY 2020
EPRA Net Initial Yield (NIY)	3.7%	3.5%
EPRA «topped-up»-NIY	3.7%	3.5%
EPRA Vacancy rate	10.8%	13.2%
EPRA cost ratios (including direct vacancy costs)	35.0%	32.2%
Adjusted EPRA cost ratios (yielding portfolio only) (including direct vacancy costs)	21.3%	23.6%

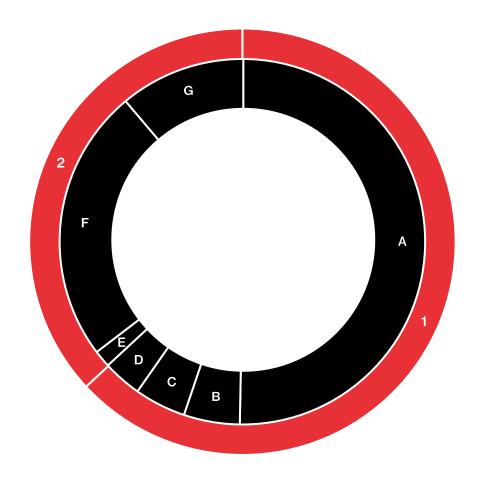
Shareholder structure as of 30.06.2021

Major shareholders

1 Anchor shareholders	63.1%
2 Free Float	36.9%

Shareholder structure

A SFAG Holding AG	50.3%
B HIAG Beteiligung Holding AG	4.9%
C Grigros AG	4.5%
D Senft AG	3.4%
E Management & Board	1.5%
F Other Switzerland	24.2%
G Other	11.2%



Corporate Governance: Board of Directors

Dr. Felix Grisard 1968, Switzerland	President of the Board of Directors (non-executive) Initial election 2010, Elected until 2021
Salome Grisard Varnholt 1966, Switzerland	Member of the Board of Directors (non-executive) Initial election 2009, Elected until 2021
Dr. Jvo Grundler 1966, Switzerland	General Counsel and member of the Board of Directors (executive) Initial election 2017, Elected until 2021
Dr. Walter Jakob 1949, Switzerland	Member of the Board of Directors, Vice- President of the Board of Directors and Lead Director (non-executive, independent) Initial election 2010, Elected until 2021
Balz Halter 1961, Switzerland	Member of the Board of Directors (non-executive) Initial election 2019, Elected until 2021
Anja Meyer, 1967, Switzerland	Nominee to the Board of Directors (non-executive) Proposed for election at the Extraordinary General Meeting of 29.9.2021

Corporate Governance: Management

Members of the Executive Board

CEO
(since January 2020)
CFO
(until 31 August 2021)
CFO
(starting 1 September 2021)
General Counsel
(since May 2017)

Management staff

Ralf Küng 1972, Switzerland	Head of Portfolio Management, Basel (in this capacity since 2010)
Alex Römer	Site Developer, Zurich
1978, Switzerland	(since March 2011)
Michele Muccioli	Site Developer, Zurich
1978, Italy	(since November 2012)
Philip Grunewald	Site Developer, Zurich
1979, Germany	(since January 2021)
Annette Hansen	Site Developer, Zurich
1970, Switzerland	(since March 2021)
Béatrice Gollong	Head Transaction/Commercial Letting, Zurich
1975, Germany	(since May 2020)
Yves Perrin	Site Developer, Managing Director Geneva
1956, Switzerland	(since November 2010)
Laurent Amstutz	Project Developer, Geneva
1976, Switzerland	(since May 2017)
Thierry Charlier	Project Developer, Geneva
1964, Belgium	(since May 2019)

